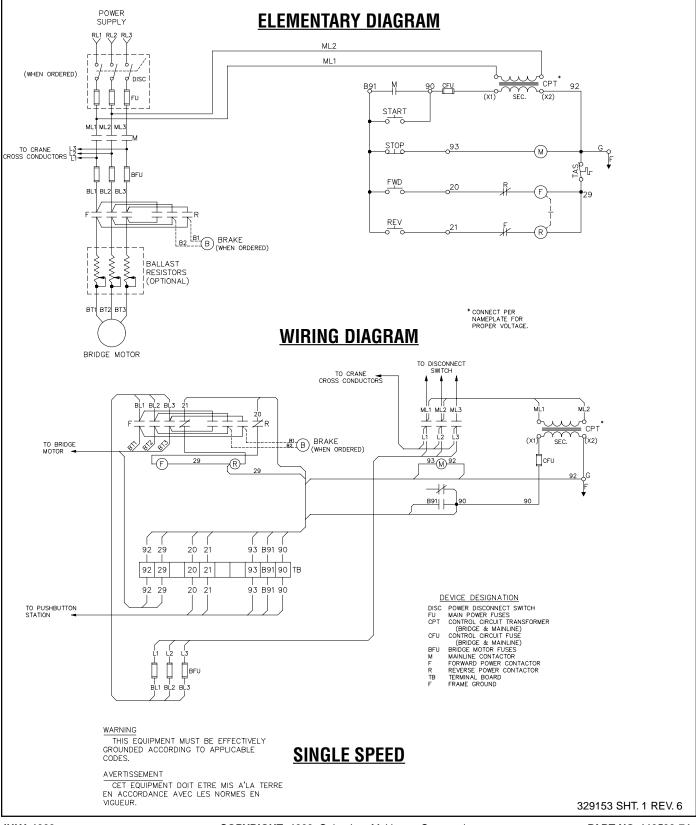
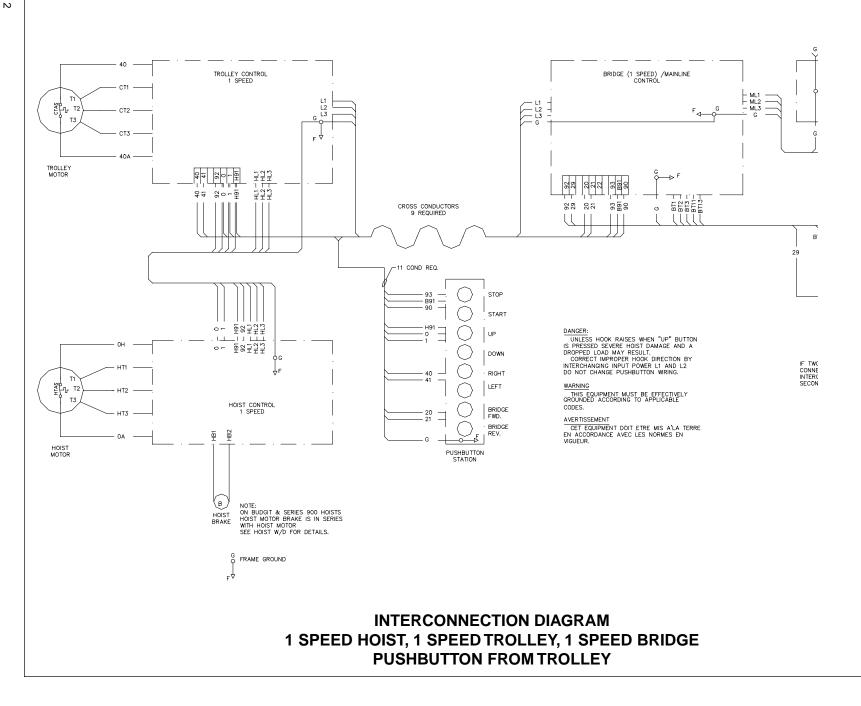
WIRING DIAGRAMS FOR BUDGIT & SHAW-BOX SINGLE GIRDER CRANE BRIDGE KITS (FOR 113533-71, 113535-2, 113535-6 AND 113533-75)



PART NO. 113533-74

Page 2

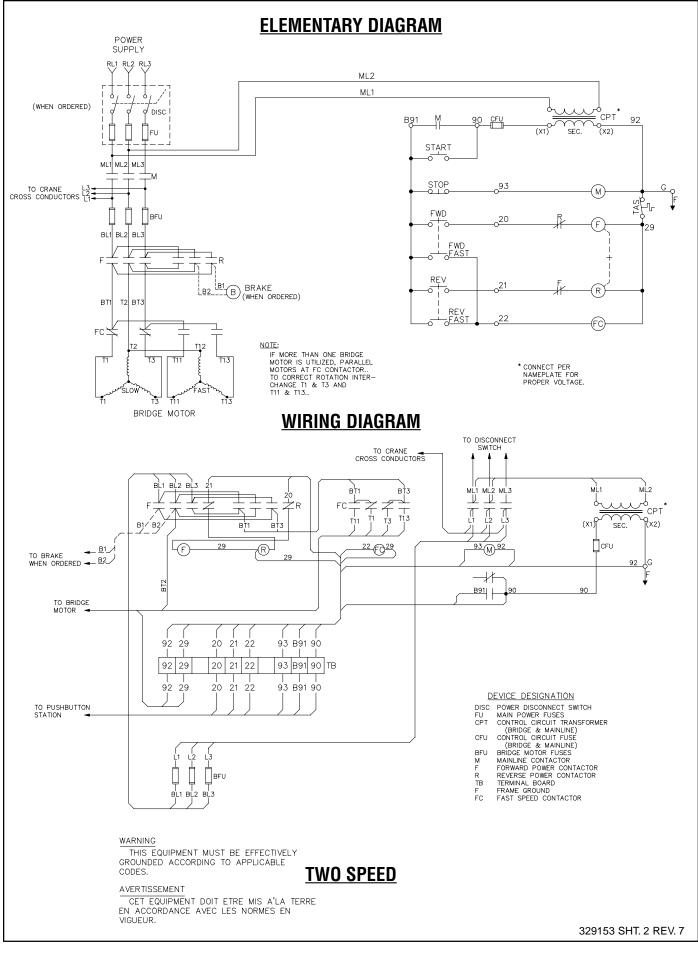


441366 SHT. 4

TROLLEY CONTROL 1 SPEED BRIDGE (1 SPEED) /MAINLINE CONTROL CT1 MI 1 L1 L2 L3 L1 L2 G T1 - ML2 -⁸€ – T2 T3 CT3 F↑ 40A 93 91 TROLLEY MOTOR <u> 2</u>92 রনর 40 92 H91 HL1 -- HL1 HL2 -- HL2 HL3 -- HL3 П CROSS CONDUCTORS 9 REQUIRED 811-812-813-8113-8113-8113-92 29 32 93 891 90 c IIII -11 CONDUCTORS RE BT2 BT1 BT3 92 0 92 HL3 HL3 HL3 29 0 нт1 12 4 Ľ T1 -BTAS ¥₽ ₽ ₽ ₽ ₽ ₽ ₽ HT2 Т3 HOIST CONTROL 1 SPEED DANGER: HT3 UNLESS HOOK RAISES WHEN "UP" BUTTON IS PRESSED SEVERE HOIST DAMAGE AND A DROPPED LOAD MAY RESULT. CORRECT IMPROPER HOOK DIRECTION BY INTERCHANGING INPUT POWER L1 AND L2 DO NOT CHANGE PUSHBUTTON WIRING. BRIDGE MOTOR HB2 Ē 0A HOIST MOTOR IF TWO BRIDGE MOTORS ARE USED, CONNECT TAS LEADS IN SERIES. INTERCHANGE LEADS T1 & T2 ON SECOND MOTOR. WARNING THIS EQUIPMENT MUST BE EFFECTIVELY GROUNDED ACCORDING TO APPLICABLE CODES. в NOTE: ON BUDGIT & SERIES 900 HOISTS HOIST MOTOR BRAKE IS IN SERIES WITH HOIST MOTOR SEE HOIST W/D FOR DETAILS. AVERTISSEMENT ET EQUIPMENT DOIT ETRE MIS A'LA TERRE EN ACCORDANCE AVEC LES NORMES EN VIGUEUR. HOIST BRAKE G FRAME GROUND гĄ **INTERCONNECTION DIAGRAM**

1 SPEED HOIST, 1 SPEED TROLLEY, 1 SPEED BRIDGE PUSHBUTTON FROM BRIDGE

441366 SHT. 3

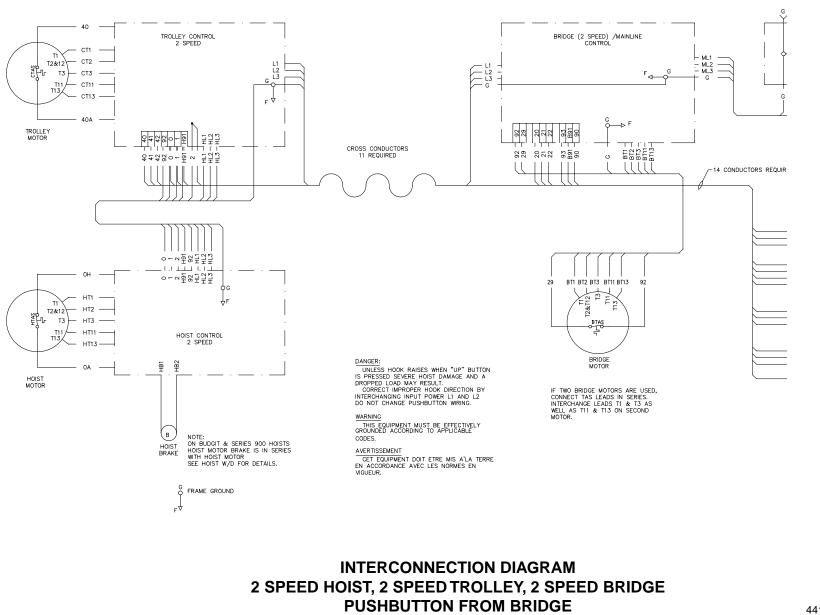


G 40 BRIDGE (2 SPEED) /MAINLINE CONTROL TROLLEY CONTROL 2 SPEED CT1 T1 ML1 CT2 T2&12 L1 - ML2 - ML3 ₽₽₽ L2 L3 T3 CT3 `⊲-G CT1 G F∱ 40A —⊳ F 93 B91 TROLLEY MOTOR าสส HL3 HL3 CROSS CONDUCTORS 11 REQUIRED 811 812 813 8113 8113 ს IIIĪ BT1 29 14 COND REQ. 93 STOP - B91 — 90 START H91 Ξ - 0 UP DOWN IF TWO CONNE(INTERCI 40 RIGHT T2&12 41 ₹£r LEFT 42 WELL A MOTOR. Т3 DANGER: T11 HT1 HOIST CONTROL 2 SPEED UNLESS HOOK RAISES WHEN "UP" BUTTON IS PRESSED SEVERE HOIST DAMAGE AND A DROPPED LOAD MAY RESULT. CORRECT IMPROPER HOOK DIRECTION BY INTERCHANGING INPUT POWER L1 AND L2 DO NOT CHANGE PUSHBUTTON WIRING. тú BRIDGE 20 HT13 FWD. 21 - 22 BRIDGE HB2 Ē REV. ÔΔ 0 -0 HOIST MOTOR PUSHBUTTON STATION WARNING THIS EQUIPMENT MUST BE EFFECTIVELY GROUNDED ACCORDING TO APPLICABLE CODES. в AVERTISSEMENT NOTE: ON BUDGIT & SERIES 900 HOISTS HOIST MOTOR BRAKE IS IN SERIES WITH HOIST MOTOR SEE HOIST W/D FOR DETAILS. CET EQUIPMENT DOIT ETRE MIS A'LA TERRE EN ACCORDANCE AVEC LES NORMES EN VIGUEUR. HOIST BRAKE G FRAME GROUND F₽ **INTERCONNECTION DIAGRAM** 2 SPEED HOIST, 2 SPEED TROLLEY, 2 SPEED BRIDGE **PUSHBUTTON FROM TROLLEY**

441366 SHT. 2

Page 5

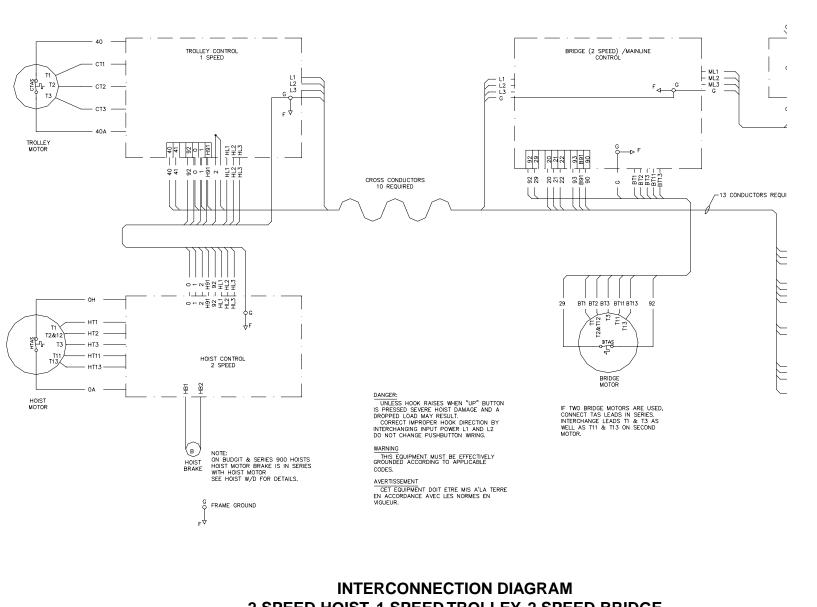
Page 6



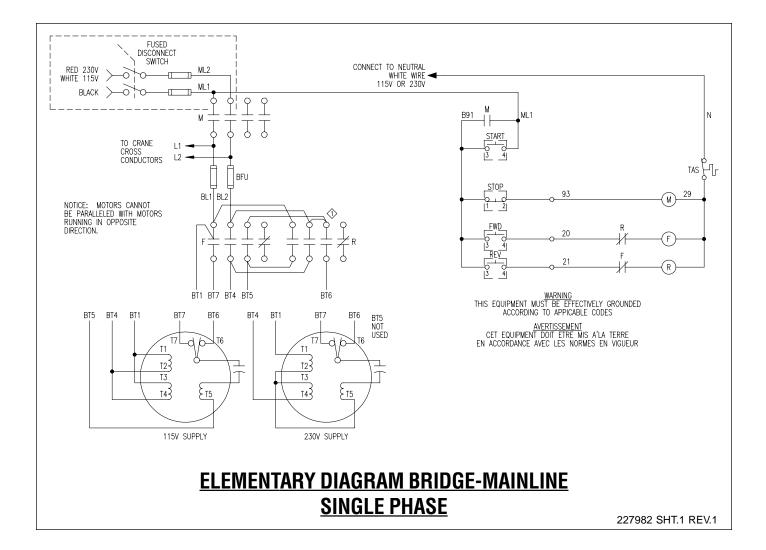
441366 SHT. 1 REV. 1

INTERCONNECTION DIAGRAM 2 SPEED HOIST, 1 SPEED TROLLEY, 2 SPEED BRIDGE **PUSHBUTTON FROM BRIDGE**

441366 SHT. 5



Page 7



WARRANTY

WARRANTY AND LIMITATION OF REMEDY AND LIABILITY

A. Seller warrants that its products and parts, when shipped, and its work (including installation, construction and start-up), when performed, will meet applicable specifications, will be of good quality and will be free from defects in material and workmanship. All claims for defective products or parts under this warranty must be made in writing immediately upon discovery and, in any event, within one (1) year from shipment of the applicable item unless Seller specifically assumes installation, construction or start-up responsibility. All claims for defective products or parts when Seller specifically assumes installation, construction or start-up responsibility, and all claims for defective work must be made in writing immediately upon discovery and, in any event, within one (1) year from completion of the applicable work by Seller, provided; however, all claims for defective products and parts must be made in writing no later than eighteen (18) months after shipment. Defective items must be held for Seller's inspection and returned to the original f.o.b. point upon request. THE FOREGOING IS EXPRESSLY IN LIEU OF ALL OTHER WARRANTIES WHATSOEVER, EXPRESS, IMPLIED AND STATUTORY, INCLUDING, WITHOUT LIMITATION, THE IM-PLIED WARRANTIES OF MERCHANTABILITY AND FITNESS.

B. Upon Buyer's submission of a claim as provided above and its substantiation, Seller shall at its option either (i) repair or replace its product, part or work at either the original f.o.b. point of delivery or at Seller's authorized service station nearest Buyer or (ii) refund an equitable portion of the purchase price.

C. This warranty is contingent upon Buyer's proper maintenance and care of Seller's products, and does not extend to Normal wear and tear. Seller reserves the right to void warranty in event of Buyer's use of inappropriate materials in the course of repair or maintenance, or if Seller's products have been dismantled prior to submission to Seller for warranty inspection.

D. The foregoing is Seller's only obligation and Buyer's exclusive remedy for breach of warranty, and is Buyer's exclusive remedy hereunder by way of breach of contract, tort, strict liability or otherwise. In no event shall Buyer be entitled to or Seller liable for incidental or consequential damages. Any action for breach of this agreement must be commenced within one (1) year after the cause of action has accrued.